### FORV/S



#### Healthcare Revenue Reporting Using Solver

June 16, 2022

#### TO RECEIVE CPE CREDIT

#### Individuals

- Participate in entire webinar
- Answer polls when they are provided

#### Groups

- Group leader is the person who registered & logged on to the webinar
- Answer polls when they are provided
- Complete group attendance form
- Group leader sign bottom of form
- Submit group attendance form to <u>trainings@forvis.com</u> within 24 hours of webinar
- If all eligibility requirements are met, each participant will be emailed their CPE certificate within 15 business days of webinar. Due to the large volume of certificates of completion issued, requests to re-issue lost or misplaced certificates will be honored up to 60 days following the webinar



#### Presenter



**Charles Allen**Senior Consulting Manager

713.499.4629 Charles.Allen@forvis.com



#### **AGENDA**

9:00 AM Introductions

9:05 AM The Case for a Reporting Solution

9:10 AM Designing the System

9:30AM Reporting & Dashboards

# The Case for a Reporting Solution



#### Components of a Reporting Solution

A single source of truth

Financial & non-financial data

Statistical data

Ease of data collection

Built for lots of data

Fast reporting

FORV/S

#### **Components of a Reporting Solution**

**Providers** 

**Patients** 

**Procedures** 

Charge Codes

Departments

Encounter Types

**Accounts** 



#### Components of a Reporting Solution

Multiple data sources

**ERP** 

**EHR** 




# Designing the System



#### **Designing the System**

- Dimensions
- Modules
- Connections
- Scheduled Integrations





#### Reporting features

- Browser-based reports
- Excel add-in
- Parameter-driven
- Drill down
- Automated
- Ad hoc





#### **Dimensions**

- Typically used for master or setup data
- Contain unique codes
   & information about
   them





#### Module

- Stores the activity or transactions
- Contains a link to the dimensions
- Stores additional columns for the transactions
- Stores values to be measured





#### Connections

Pre-built connectors to different sources

- Excel/CSV
- OData
- SQL Server
- Dynamics
- Sage Intacct
- NetSuite

- QuickBooks Online
- SAP Business ByDesign
- SAP Business One –
   HANA
- Acumatica
- Other



## Reporting & Dashboards



#### **Top 20 Service Group Charges**

Top 20 Service Group Charges

480 Cardiology

402 Other haging Series

Example showing the ability to drill down to get details

#### Period: January, 2024 Revenue(%) Total Revenue 360 Operating Room Services 169,378 14.0% 169,378 333 Radiology-Therapeutic 10.5% 126,971 126,971 610 Magnetic Resonance Imaging (MRI) 110,008 9.1% 110,008 636 Drugs Requiring Specific Identification 102,826 8.5% 102.826 341 Nuclear Medicine 89,457 7.4% 89,457 481 Cardiology 88,845 7.3% 88,845 80.764 00.764 361 Operating Room Services CHOOSE DRILLDOWN 320 Radiology-Diagnostic 76,48 430 Occupational Therapy 38,88 Charges 32,89 420 Physical Therapy

Top 20 Revenue S	ources 1,131,073	93.6%		
Total	1,209,018	100.0%	1,131,073	
All Other	77,945	1.4% 6.4%	13,225	

31,204

2.6%

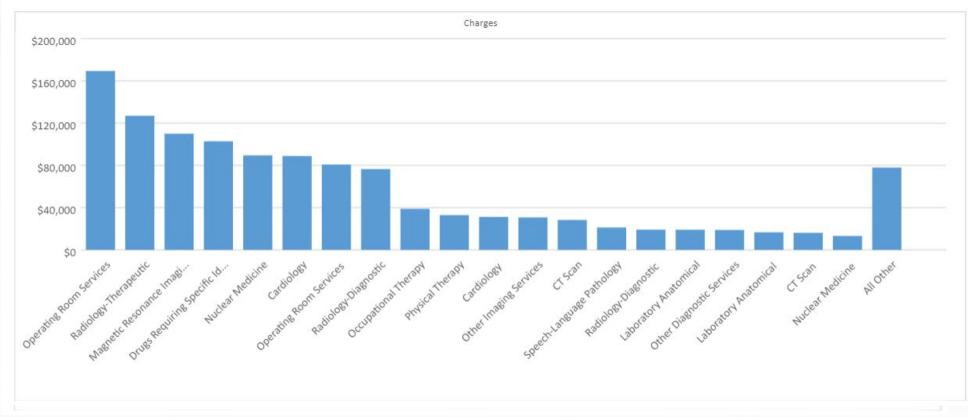
2.5%

31,204



#### **Service Group Charges**







#### Monthly Billings by Biller

BI360 Health Care

Monthly Billings by Biller Reports

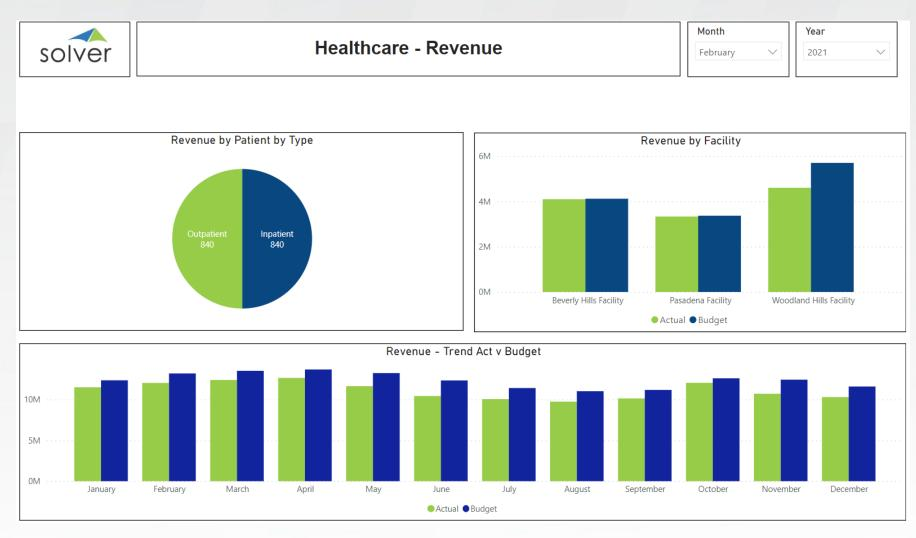
for 2024

		Bill Amount	Collection Amount	% Total	Collection Rate
109	James Tiberias	336,889	283,078	27.9%	84.0%
105	Larry Squaker	188,304	153,406	15.6%	81.5%
102	Carrie Fisherman	141,815	123,435	11.7%	87.0%
103	Marcus Hammer	128,268	98,500	10.6%	76.8%
106	Henry Duo	101,179	77,293	8.4%	76.4%
101	Anne Polly	88,605	69,661	7.3%	78.6%
110	Ben Spock	73,384	62,054	6.1%	84.6%
107	Artie Deetoo	65,128	49,840	5.4%	76.5%
108	Cherry Grand	47,411	41,249	3.9%	87.0%
104	Harry Ferrari	38,034	30,642	3.1%	80.6%
	Total	1,209,018	989,157	100.0%	81.3%

Under 78% collection Rate



#### **Dashboards**





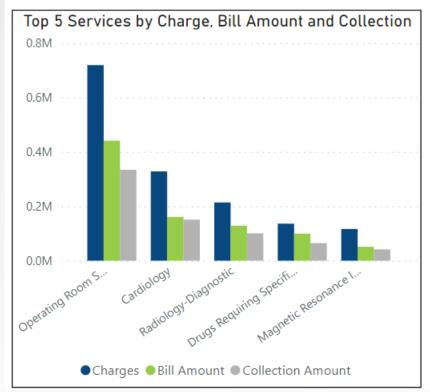
#### **Dashboards**

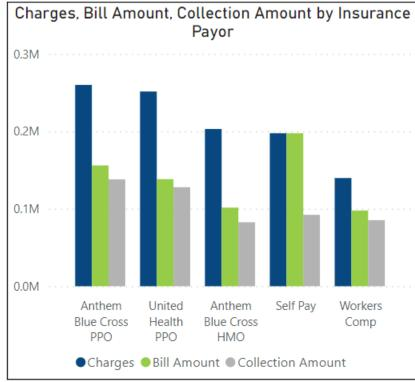


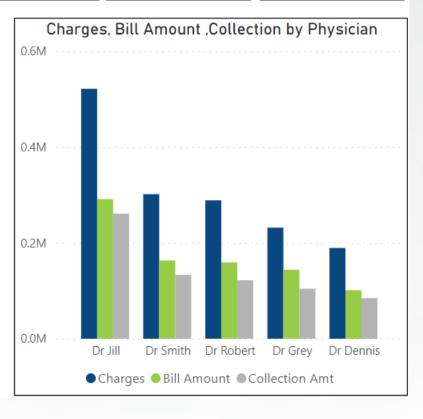
#### **Healthcare - Charge Summary Dashboard**

Month	
February	~













#### **CONTINUING PROFESSIONAL EDUCATION (CPE) CREDIT**



**FORVIS, LLP** is registered with the National Association of State Boards of Accountancy (NASBA) as a sponsor of continuing professional education on the National Registry of CPE Sponsors. State boards of accountancy have final authority on the acceptance of individual courses for CPE credit. Complaints regarding registered sponsors may be submitted to the National Registry of CPE Sponsors through its website: <a href="https://www.nasbaregistry.org">www.nasbaregistry.org</a>



#### **CPE CREDIT**

- CPE credit may be awarded upon verification of participant attendance
- For questions, concerns, or comments regarding CPE credit, please email FORVIS at <u>trainings@forvis.com</u>





### Thank you!

#### forvis.com

The information set forth in this presentation contains the analysis and conclusions of the author(s) based upon his/her/their research and analysis of industry information and legal authorities. Such analysis and conclusions should not be deemed opinions or conclusions by FORVIS or the author(s) as to any individual situation as situations are fact specific. The reader should perform its own analysis and form its own conclusions regarding any specific situation. Further, the author(s) conclusions may be revised without notice with or without changes in industry information and legal authorities.

FORVIS has been registered in the U.S. Patent and Trademark Office, which registration is pending.



Assurance / Tax / Advisory