# FORV/S

Navigating the Great Resignation in Senior Living & Long-Term Care

October 5, 2022



#### WEBINAR

### TO RECEIVE CPE CREDIT

#### Individuals

- Participate in entire webinar
- Answer polls when they are provided

#### Groups

- Group leader is the person who registered & logged on to the webinar
- Answer polls when they are provided
- Complete group attendance form
- Group leader sign bottom of form
- Submit group attendance form to <a href="mailto:cpecompliance@forvis.com">cpecompliance@forvis.com</a> within 24 hours of webinar
- If all eligibility requirements are met, each participant will be emailed their CPE certificate within 15 business days of webinar. Due to the large volume of certificates of completion issued, requests to re-issue lost or misplaced certificates will be honored up to 60 days following the webinar



### **Meet the Presenters**



Jim Ashley, CPA
Partner
jim.ashley@forvis.com



Julie Bilyeu
Managing Director
julie.bilyeu@forvis.com



Juli Pascoe, CPA
Partner
juli.pascoe@forvis.com



Sherri Robbins, RN, LNHA, RAC-CT Senior Managing Consultant sherri.robbins@forvis.com



# Agenda





# Turnover Pain Points



WEBINAR



# **Clinical Turnover Pain Points**

### Lack of Education in Key Roles

- Director of Nursing
- MDS which can lead to missing/late assessments

#### Social Service/Admissions

- Inaccurate identification of payer
- Compliance issues





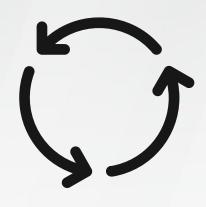
# Billing Turnover Pain Points

- Payment Delays
- Timely Filing Denials
  - Untimely claims submission &/or follow-up
- Compliance Issues
  - Missing authorizations
  - Documentation issues






# Financial Turnover Pain Points



**Delayed AP Cycle** 



Spreading Financial & Managerial Resources Too Thin



Untimely &/or Inaccurate Board & Management Reports



# Turnover Best Practices






# **Clinical Best Practices**



**Cross-Training Key Roles** 



**Education** 



**Share the Joy** 





# **Billing Best Practices**

Provide Education, Resources, & Support Documented Workflows & Policies

**Frequent Communication** 

**Backup Planning** 





# **Financial Best Practices**

- Educate Management & Leadership
- Document & Codify Processes & Controls in a Living Document/System
- Develop a Culture of Teaching & Training
  - Specifically Include Backup Team Members



# Maximizing Technology







# **Clinical Technology**

- Designating a Clinical Super User
  - Cross-training
  - Software updates
- Understanding All Systems Used & What Access Is Needed
  - Clinical software
  - MDS transmission (QIES)






# **Billing Technology**

- Understanding All the Systems & Payers Accessed
- Utilizing Technology
  - Clearinghouse
  - Electronic (835) payment files
  - Payer eligibility & claims status
- Scanning & Storing Key Documents Electronically





# **Financial Technology**

#### **Embrace Best of Breed Technology GL/ERP Solutions**

Outsourcing Payroll with Reliable Technology That Integrates to the Chosen GL System


Develop Management, Board Reports, & Dashboards That Are Native to the Chosen GL Platform



# Finding the Right Solution







# Clinical Solutions

- Outsourcing MDS Assessment Scheduling
  - If offsite will need IDT to conduct interviews & enter facility level information
- Reaching Out to State & National Associations with Job Vacancies
- Understanding Job Duties
  - Beware of pulling key roles into other duties
  - Don't expect staff to wear "too many hats"





# **Billing Solutions**

- Outsourced Billing
  - Typically performed offsite
- Training & Consulting
- Software Training





# **Financial Solutions**

- Outsourcing & Automating Accounts Payable
- Outsourcing Transaction Codification Via Bank & Credit Card Fees
- Outsourcing Month-End Close
  - Fully utilizing a system to include reports & dashboards

#### Monthly Financial Statements

07/31/2022

6,308,006

58,997,534 57,483,300 (1,512,048)



700Q®®

May 31, 2022

\$1,605,378 1,256



Statement of Operations 09/21/2022 04:59:28

708Q\$®

		Month Ending			Year To Date	
		07/31/2022			07/31/2022	
	Actual	Budget	Variance	YTD Actual	Budget	YTD Variance
Support & Revenue						
Independent Living Units	\$701,320	\$699,487	1,833	\$1,390,186	\$1,398,975	(8,789)
Assisted Living Units	221,951	310,228	(88,277)	491,244	611,824	(120,580)
Skilled Nursing Facility	698,915	765,877	(66,962)	1,368,470	1,531,752	(163,283)
Other Operating Revenue	23,211	32,057	(8,845)	37,989	64,114	(26,124)
Total Support & Revenue	1,645,397	1,807,649	(162,251)	3,287,889	3,606,665	(318,776)
Operating Expenses						
Salaries, Taxes & Benefits	706,468	760,887	54,419	1,393,181	1,512,212	119,031
Clinical	131,925	165,278	33,353	284,525	328,118	43,593
Special Services	10,385	14,707	4,322	24,467	29,414	4,946
Dietary	63,166	77,440	14,274	124,795	154,450	29,656
Housekeeping & Laundry	7,713	6,636	(1,077)	13,857	13,258	(599)
Maintenance	41,297	50,471	9,174	81,895	100,882	18,987
Utilities	75,468	57,208	(18,259)	147,001	114,417	(32,584)
Professional Services	26,223	30,682	4,459	54,867	61,364	6,497
Information Technology	28,063	32,058	3,994	58,018	64,114	6,096
Marketing	82,351	85,666	3,316	166,814	171,238	4,424
General & Administrative	18,028	23,691	5,662	40,666	48,350	7,683
Management Fees Charitable Care	85,070	90,382	5,313 9,543	173,096	180,333 19.086	7,237 19.086
Provision for Doubtful Accounts	7.000	9,543 4.000	(3,000)	14.000	8.000	(6,000)
Insurance	62.565	65.836	3,270	125,130	131,671	6.541
Real Estate & Property Taxes	52,505 52,192	55.000	2.808	107,691	110,000	2,309
Subtotal Operating Expenses	1,397,914	1,529,485	131,571	2,810,003	3.046.907	236,904
Net Operating Margin Before Interest, Depreciation & Amortization Interest, Depreciation & Amortization	247,483	278,164	(30,681)	477,886	559,758	(81,872)
Depreciation & Amortization	285,242	310,220	24,978	571,790	620,440	48,650
Interest Expense	272,800	284,615	11,815	569,620	569,230	(390)
Total Interest, Depreciation & Amortization	558,042	594,835	36,793	1,141,410	1,189,670	48,260
Total Operating Expenses	1,955,956	2,124,320	168,364	3,951,413	4,236,577	285,164
Net Operating Margin	(310,559)	(316,671)	6,112	(663,524)	(629,912)	(33,612)
Other Income (Expense)						
Investment Income	(111,740)	(50,000)	(61,740)	(98,177)	(100,000)	1,823
Unrealized Gain (Loss)	798,947	-	798,947	65,324	-	65,325
Entrance Fee Amortization Income	42,195	65,000	(22,805)	152,726	130,000	22,726
Entrance Fee Appreciation Gain (Loss)		50,000	(50,000)	(8,550)	100,000	(108,550)
Unrealized SWAP Holding Gain (Loss)	2,272	-	2,272	81,255	-	81,256
Other Non-Operating Income (Expense)	458		458	8,039		8,039
Total Other Income (Expense)	732,132	65,000	667,132	200,617	130,000	70,617
Increase (Decrease) in Net Assets	\$421,573	\$(251,671)	673,244	\$(462,907)	\$(499,912)	37,005

Statement of Cash Flows 09/21/2022 04:59:30

708Q\$®

	Month Ending 07/31/2022	Year To Date 07/31/2022
Operating Activities Increase (Decrease) in Net Assets Items not requiring (providing) cash	\$421,573	\$(462,907)
Depreciation  Bond Amedication	279,117 6.125	559,164 12,626

	Balance Sheets
~	09/21/2022 04:59:41

Property & Equipment Land & Land Improvements

**Total Current Liabilities** 

Other Liabilities
Deferred Revenue, Entrance Fees

Bonds Payable Less: Bond Issuance Cost, Net

Assets	July 31, 2022	
Current Assets Cash & Cash Equivalents	\$(3.569)	
Short-term Investments Accounts Receivable, net of Allowance for Doubtful Accounts	1 1 1	

Accounts Receivable		
Accounts Receivable	1,210,774	850.544
Accounts Receivable - Refunds Due/Clearing	51,150	31,907
Total Accounts Receivable	1,261,924	882,451
Allowance for Doubtful Accounts		
Allowance for Doubtful Accounts	(38,801)	(24,800)
Total Allowance for Doubtful Accounts	(38,801)	(24,800)
Net Accounts Receivable	1,223,123	857.651
Assets Limited As To Use - Current	704,553	659,149
Inventory	115,015	115,015
Prepaid Expense & Other	63,095	72,956
Intercompany Receivables	5,334,196	4,906,642
Total Current Assets	7,436,413	8,218,047
Assets Limited As To Use		
Internally Designated		
Resident Funds	770	1,066
Held by Trustee		
Bond Funds	4,110,107	4,950,276
Total Assets Limited As To Use	4,110,877	4,951,342
Investments		
Investments-Non Current	8,642,278	10,958,303
Total Investments	8,642,278	10,958,303

Property & Equipment		
Land & Land Improvements	4,363,608	4,363,608
Building	93,848,316	93,793,869
Furniture & Fixtures	4,898,879	4,898,879
Motorized Vehicles	264,002	264,002
Total Property & Equipment	103,374,805	103,320,358
Accumulated Depreciation	(53,420,640)	(52,861,477)
Total Property & Equipment, Net	49,954,165	50,458,881
Other Assets		
Notes Receivable, net of Allowance for Bad Debts	192,585	192,586
Total Other Assets	192,585	192,586
Total Assets	\$70,336,318	\$74,779,159

Liabilities & Net Assets		
Liabilities		
Current Liabilities		
Accounts Payable	\$327,475	\$696,435
Accrued Expenses	1,557,976	1,062,207
Accrued Interest	562,945	1,120,450
Intercompany Payables	622,726	3.168.662
Current Portion of Bonds Payable	1.504.553	1.504.552
Deferred Revenue	479,681	732,266
Tenant Deposits & Advance Payments	4,600	4,600
Current Portion of Refundable Entrance Fees	1.248.050	1.679.963

Privacy Policy Copyright @ 1999-2022 Sage Intacct, Inc.



9,969,135

59,047,709

57,689,635

Debt Covenants & Ratios 09/21/2022 05:10:26

708Q\$1

| Year To Date 00/30/2022 | Target 00/30/2022

Full-Time Equivalents
 09/21/2022 05:10:29

7/8Q\$\mathrew{m}

	Month Ending 06/30/2022				Year To Date 06/30/2022			
	Hours for Period	Hours per Day	FTE Calc (/8)	FTE Budget	Hours for Period	Hours per Day	FTE Calc (/8)	FTE Budge
Hours Worked		•		_				_
Healthcare (Clinical)	13,858.50	461.95	57.7	97.0	86,357.47	477.11	59.6	96.
Dietary	6,407.00	213.57	26.7	41.0	37,815.79	208.93	26.1	40.
Plant and Maintenance	950.50	31.68	4.0	5.0	6,133.25	33.89	4.2	5.
Housekeeping	2,351.75	78.39	9.8	17.0	15,490.86	85.58	10.7	16.
Activities	774.00	25.80	3.2	6.0	4,348.00	24.02	3.0	6.
Marketing	249.25	8.31	1.0	3.0	2.970.25	16.41	2.1	3.
Administration	1,235.25	41.18	5.1	15.0	6,923.25	38.25	4.8	14
Total Hours Worked	25,826.25	860.88	107.6	184.0	160,038.87	884.19	110.5	181.
Overtime Hours								
Healthcare (Clinical)	1,165.25	38.84	4.9	0.0	7,479.50	41.32	5.2	0
Dietary	377.00	12.57	1.6	0.0	1,855.50	10.25	1.3	0
Plant and Maintenance	11.25	0.38	0.0	0.0	61.50	0.34	0.0	0.
Housekeeping	7.25	0.24	0.0	0.0	149.50	0.83	0.1	0
Activities	3.00	0.10	0.0	0.0	57.25	0.32	0.0	0
Marketing	1.00	0.03	0.0	0.0	16.25	0.09	0.0	0
Administration	8.50	0.28	0.0	0.0	90.00	0.50	0.1	0
Total Overtime Hours	1,573,25	52.44	6.6	0.0	9,709.50	53.64	6.7	0

Days Cash on Hand

263

fiscal - current year to date

+113 vs. budget

Days A/R Outstanding

47.5

fiscal - current year to date

Cash to Debt Ratio

0.56

fiscal - current year to date



+0.26 vs. budget

NOM Ratio

15.5%

fiscal - current year to date

+0.3 vs. budget

Operating Cash Flow

+12 vs. budget

\$1,032,916

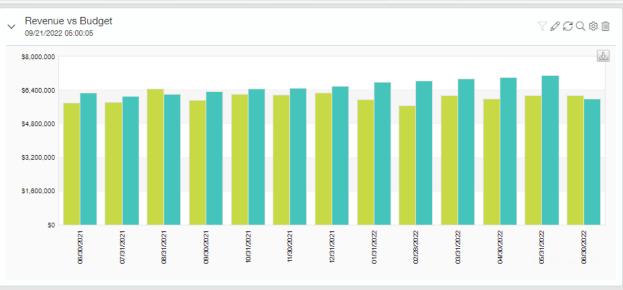
fiscal - current year to date

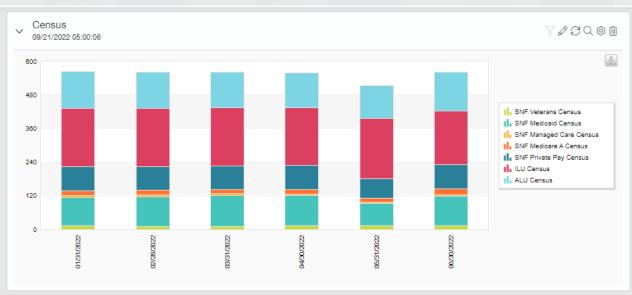
92.33% of budget

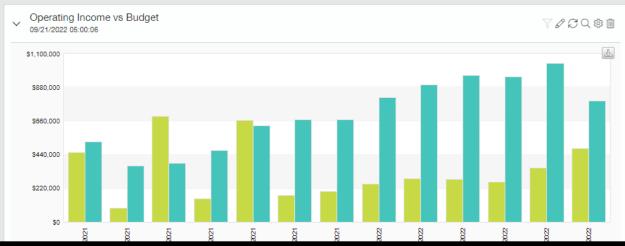
Census 09/21/2022 05:04:00

708Q\$®

	Month Ending 06/30/2022				Year To Date 06/30/2022				
	Capacity	Total Days	Census	Budget	% of Occupancy	Total Days	Census	Budget	% of Occupance
ILU	105.00	2,388.00	79.60	85.00	75.8 %	14,433.00	79.74	84.01	75.9 9
ALU	99.00	2.243.00	74.77	87.00	75.5 %	14.029.00	77.51	86.01	78.3 9
SNF Private Pay	54.00	1.319.00	43.97	44.00	81.4 %	7.005.00	38.70	43.50	71.7 9
SNF Medicare A	14.00	311.00	10.37	13.00	74.0 %	1.965.00	10.86	12.83	77.5 9
SNF Managed Care	4.00	55.00	1.83	2.00	45.8 %	409.00	2.26	1.97	56.5 9
SNF Medicaid	34.00	1.033.00	34.43	32.00	101.3 %	5,991.00	33.10	30.50	97.4 9
Total	310.00	7,349.00	244.97	263.00	79.0 %	43,832.00	242.17	258.83	78.1 9





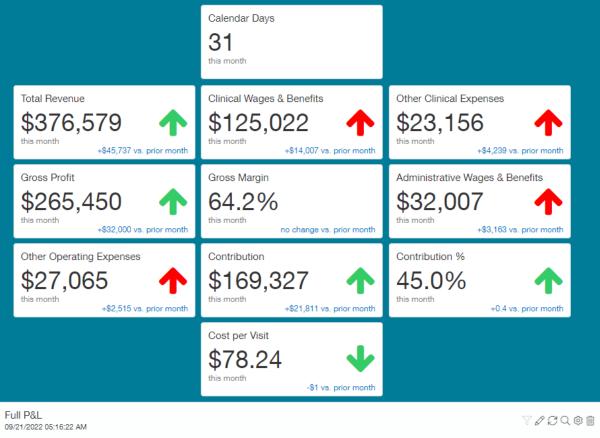


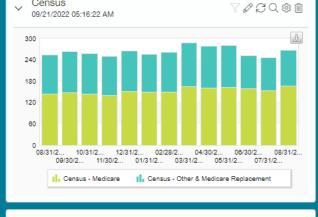
Privacy Policy Copyright @ 1999-2022 Sage Intacct, Inc.

Sage Intacct

## Scorecard



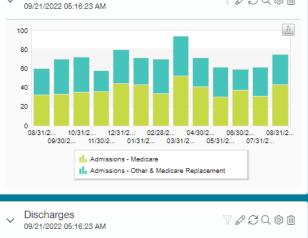


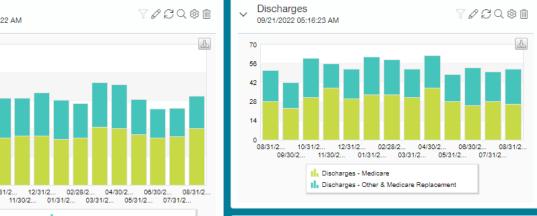


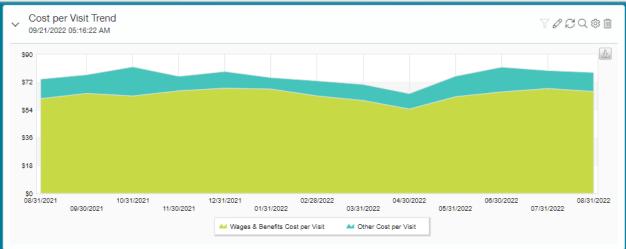
09/21/2022 05:16:22 AM

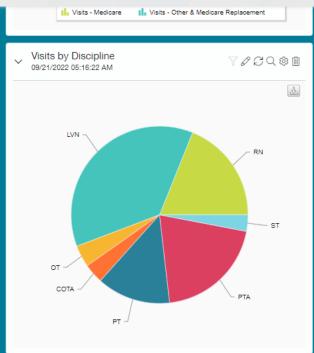
3,000

600



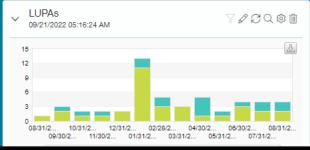












Privacy Policy Copyright @ 1999-2022 Sage Intacct, Inc.

FORV/S

Sage Intacct

FORVIS is a trademark of FORVIS, LLP, registration of which is pending with the U.S. Patent and Trademark Office.



# **Key Takeaways**



WEBINAR

# Questions?

#### forvis.com

The information set forth in this presentation contains the analysis and conclusions of the author(s) based upon his/her/their research and analysis of industry information and legal authorities. Such analysis and conclusions should not be deemed opinions or conclusions by FORVIS or the author(s) as to any individual situation as situations are fact specific. The reader should perform its own analysis and form its own conclusions regarding any specific situation. Further, the author(s) conclusions may be revised without notice with or without changes in industry information and legal authorities.

FORVIS has been registered in the U.S. Patent and Trademark Office, which registration is pending.



Assurance / Tax / Advisory

## **Connect with Us**



Jim Ashley
Partner
jim.ashley@forvis.com



Julie Bilyeu

Managing Director

julie.bilyeu@forvis.com



Juli Pascoe
Partner
juli.pascoe@forvis.com



Sherri Robbins
Senior Managing Consultant
sherri.robbins@forvis.com



# **CONTINUING PROFESSIONAL EDUCATION (CPE) CREDIT**



FORVIS, LLP is registered with the National Association of State Boards of Accountancy (NASBA) as a sponsor of continuing professional education on the National Registry of CPE Sponsors. State boards of accountancy have final authority on the acceptance of individual courses for CPE credit. Complaints regarding registered sponsors may be submitted to the National Registry of CPE Sponsors through its website: <a href="https://www.nasbaregistry.org">www.nasbaregistry.org</a>



#### WEBINAR

## **CPE CREDIT**

- CPE credit may be awarded upon verification of participant attendance
- For questions, concerns, or comments regarding CPE credit, please email FORVIS at <a href="mailto:cpecompliance@forvis.com">cpecompliance@forvis.com</a>





# Thank you!

forvis.com

The information set forth in this presentation contains the analysis and conclusions of the author(s) based upon his/her/their research and analysis of industry information and legal authorities. Such analysis and conclusions should not be deemed opinions or conclusions by FORVIS or the author(s) as to any individual situation as situations are fact specific. The reader should perform its own analysis and form its own conclusions regarding any specific situation. Further, the author(s) conclusions may be revised without notice with or without changes in industry information and legal authorities.

FORVIS has been registered in the U.S. Patent and Trademark Office, which registration is pending.



Assurance / Tax / Advisory