# REGIONAL FINANCIAL SERVICES MERGERS & ACQUISITIONS UPDATE

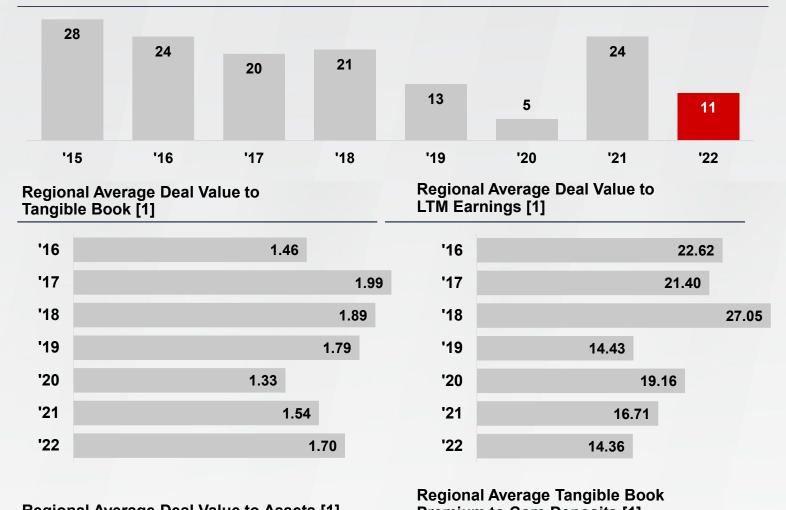
WEST REGION Q4 2022

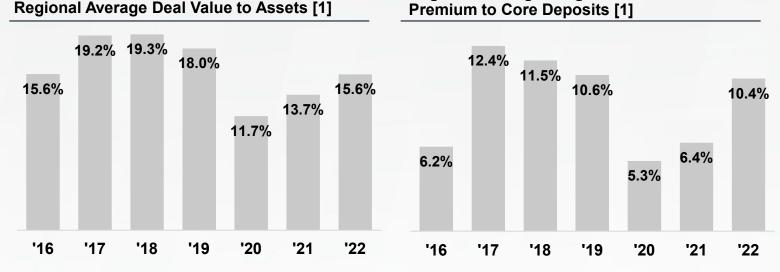


800.644.1704 | FORVIS.com/services/capital-advisors

### **REGIONAL M&A TRANSACTION STATISTICS**

#### Number of Regional Whole Bank & Thrift Transactions





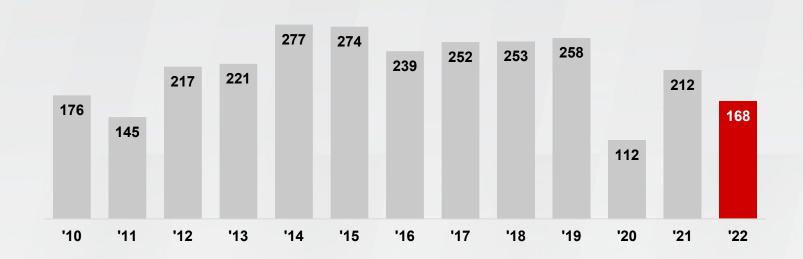
1. 2022 based on six transactions with publicly available pricing data. Note: Includes all whole bank transactions in Alaska, American Samoa, Arizona, California, Guam, Hawaii, Idaho, Montana, Nevada, Northern Mariana Islands, Oregon, U.S. Minor Outlying Islands, Washington, and Wyoming. Source: S&P Global Market Intelligence



# **REGIONAL FINANCIAL SERVICES M&A**

# NATIONAL M&A TRANSACTION STATISTICS

#### Number of National Whole Bank & Thrift Transactions



National Average Deal Value to

LTM Earnings

# National Average Deal Value to Tangible Book

#### '11 '11 24.27 1.10 '12 '12 1.20 20.36 '13 1.25 '13 21.21 '14 1.42 '14 23.43 '15 1.44 '15 22.20 '16 1.38 '16 21.54 '17 1.66 '17 21.51 '18 1.75 '18 23.87 '19 1.58 '19 17.88 '20 1.35 '20 22.91 '21 1.57 '21 17.58 '22 1.55 '22 15.86

#### Source: S&P Global Market Intelligence

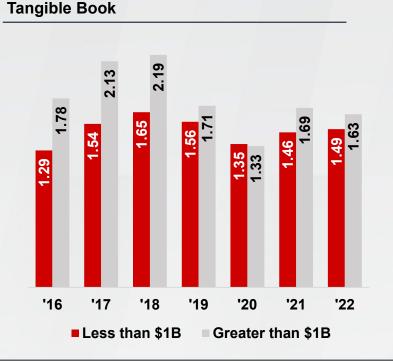
FORVIS CAPITAL ADVISORS SERVICES	Company Sales & Divestitures     Management Buyouts
	<ul> <li>Debt &amp; Equity Recapitalizations</li> <li>Succession Planning &amp; Strategic Options Analysis</li> </ul>
	Mergers & Acquisitions     Affiliations

# **FORV/S**

# **REGIONAL FINANCIAL SERVICES M&A**

### West Region

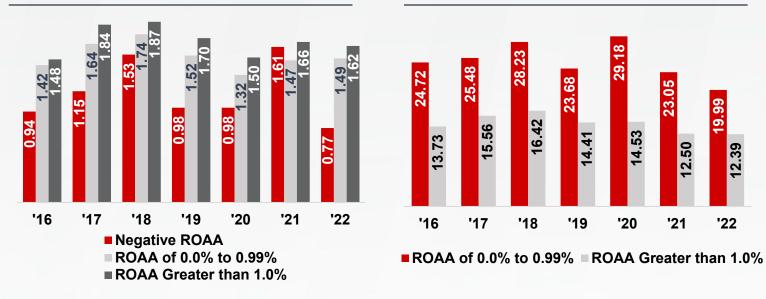
# NATIONAL M&A TRANSACTION STATISTICS BY ASSET SIZE



# National Average Deal Value to LTM Earnings



NATIONAL M&A TRANSACTION STATISTICS BY PERFORMANCE



National Average Deal Value to Tangible Book by Performance

National Average Deal Value to

National Average Deal Value to LTM Earnings by Performance\*

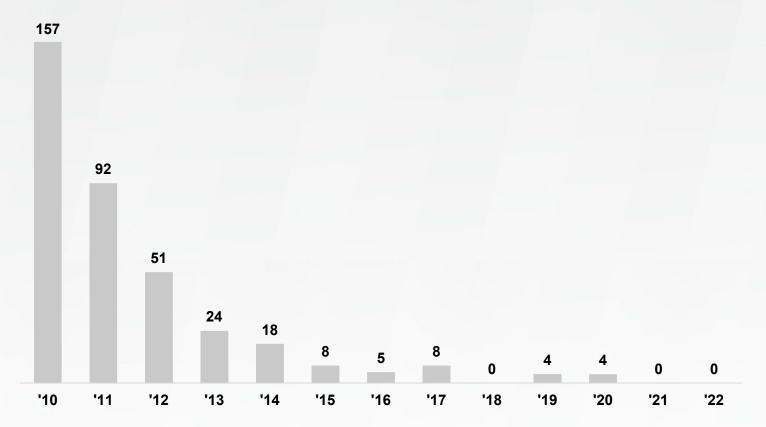
\* Deal value to LTM earnings for negative ROAA transactions are not meaningful and therefore are not presented in this chart. Source: S&P Global Market Intelligence

# **REGIONAL PUBLICLY TRADED BANKING COMPANIES**

Name	Ticker	State	Total Assets (\$MM)	Total Equity (\$MM)	Stock Price 12/31/22	Price Change YTD	Price to Tangible Book	Price to LTM Earnings	Dividend Yield	Return on Assets	Return on Equity	Equity/ Assets
Wells Fargo & Company	WFC	CA	1,920,280	185,112	\$41.29	-13.9%	122.04	10.72	2.91%	0.54%	5.64%	9.42%
First Republic Bank	FRC	CA	212,639	17,446	\$121.89	-41.0%	168.04	14.53	0.89%	0.85%	10.01%	8.35%
SVB Financial Group	SIVB	CA	211,793	16,295	\$230.14	-66.1%	119.89	8.54	0.00%	0.74%	9.80%	7.29%
East West Bancorp, Inc.	EWBC	CA	64,112	5,985	\$65.90	-16.2%	178.83	9.32	2.43%	1.80%	19.51%	9.05%
Western Alliance Bancorporation	WAL	AZ	55,566	4,534	\$59.56	-44.7%	160.41	6.37	2.42%	1.70%	19.79%	8.31%
PacWest Bancorp	PACW	CA	41,229	3,951	\$22.95	-49.2%	142.54	5.48	4.36%	1.05%	10.99%	9.36%
First Interstate BancSystem, Inc.	FIBK	MT	32,288	3,074	\$38.65	-5.0%	227.25	20.78	4.86%	0.65%	6.34%	9.59%
Umpqua Holdings Corporation	UMPQ	OR	30,943	2,581	\$17.85	-7.2%	160.84	11.30	4.71%	1.29%	14.96%	8.47%
Glacier Bancorp, Inc.	GBCI	MT	26,635	2,843	\$49.42	-12.8%	314.12	19.93	2.67%	1.15%	10.43%	10.37%
First Hawaiian, Inc.	FHB	HI	24,577	2,269	\$26.04	-4.7%	275.18	13.78	3.99%	1.06%	11.44%	8.85%
Bank of Hawaii Corporation	BOH	HI	23,607	1,317	\$77.56	-7.4%	288.58	14.03	3.61%	0.98%	16.10%	5.54%
Cathay General Bancorp	CATY	CA	21,986	2,474	\$40.79	-5.1%	146.98	9.06	3.33%	1.69%	14.70%	11.05%
Pacific Premier Bancorp, Inc.	PPBI	CA	21,688	2,798	\$31.56	-21.2%	168.96	10.21	4.18%	1.32%	10.18%	12.65%
Washington Federal, Inc.	WAFD	WA	20,594	2,329	\$33.55	0.5%	131.62	9.90	2.86%	1.06%	9.64%	10.89%
Columbia Banking System, Inc.	COLB	WA	20,266	2,213	\$30.13	-7.9%	187.41	10.50	3.98%	1.21%	10.84%	10.36%
Average			250,294	23,672	\$54.71	-19.3%	177.24	11.20	3.16%	1.14%	12.13%	9.30%

Source: S&P Global Market Intelligence

# NATIONAL FAILED BANK STATISTICS



NMF refers to nonmeaningful figure Source: Federal Deposit Insurance Corporation

# **FORVIS SERVICES**

# Abundant services. Sheer precision.

**FORVIS** offers a full range of services and industry-focused expertise to provide you with insightful solutions and help you stay a cut above the competition.

### FINANCIAL

#### **ASSURANCE & RISK**

- Audit, review, & compilations
- Benchmarking
- Internal audit
- Internal control studies
- SEC filings
- SOX 404 compliance

#### CONSULTING

- Accounting outsourcing
- Budgeting & financial planning
- Cost accounting
- Employee benefit plan & administering
- ESOP feasibility analysis
- Forecasts & projections

#### FEDERAL & STATE TAX PLANNING & COMPLIANCE

- Corporate tax planning
- Inventory tax planning
- R&D tax credit enhancements
- Real estate cost segregation studies
- Restructuring planning
- State & local tax planning

# FORENSICS & VALUATION CONSULTING

- Strategic insolvency & bankruptcy
- Business valuations
- Fraud detection
- Litigation support
- Computer forensics
- Data analytics

#### INTERNATIONAL TAX STRATEGIES

- DISC
- Expatriate assignment services
- Foreign tax credit planning
- Global structuring support
- Indirect global taxes
- Transfer pricing

#### INVESTMENT & FINANCIAL PLANNING

- Estate & gift planning
- Family tax planning
- Investment management
- Personal wealth planning
- Retirement planning

#### **TRANSACTION SERVICES**

- Financial diligence
- M&A tax structuring
- Federal, state, & local tax diligence
- Technology diligence

#### **GROWTH & ADVISORY**

#### **INVESTMENT BANKING**

- Mergers & acquisitions
- Company sales & divestitures
- Debt & equity recapitalizations
- Management buyouts
- Affiliations
- Succession planning
- Strategic options analysis

#### ECONOMIC DEVELOPMENT

- Expansion projects
- Grants & public incentives

#### **INTERNATIONAL MARKET**

- Development
- Exporting
- Direct investment
- Licensing
- Acquisitions

### **FORVIS OPTICS**

#### BUSINESS PERFORMANCE INTELLIGENCE

- Data extraction & analysis
- Business activity analysis
- Cost & profitability reporting
- Business strengths, values, & opportunity planning

#### TECHNOLOGY

#### **APPLICATIONS SOFTWARE**

- Sage
- Sage Intacct
- Microsoft Dynamics CRM
- Microsoft Dynamics F&O
- Microsoft Dynamics GP & Business Central

#### **IT RISK SERVICES**

- Virtual CIO
- IT audits & general control testing
- Cyber risk assessment
- Penetration testing
- Incident response
- Regulatory compliance

# **REGIONAL FINANCIAL SERVICES M&A**

# West Region

United Kingdom

Cavman Island

## **CONTACT US**



Chris Hargrove Managing Director Louisville, KY 502.552.0603 chris.hargrove@forvis.com



Wyatt Jenkins Director Springfield, MO 417.865.8701 wyatt.jenkins@forvis.com



Susan Rapier Senior Managing Consultant Louisville, KY 502.451.6633 susan.rapier@forvis.com



Blythe Davis Associate Denver, CO 818.634.9651 blythe.berka@forvis.com

FORVIS Office FORVIS/FCA Office

## **ABOUT US**

The professionals of FORVIS Capital Advisors, LLC (FCA) have more than 200 years of combined experience helping company owners plan for and execute their growth and exit strategies. From managing the sale of a company to negotiating the acquisition of a competitor or raising debt and equity capital to improve financial and operational flexibility, FORVIS can help you to develop a specific course of action for achieving your desired results.

FCA, a wholly owned subsidiary of FORVIS, LLP, helps companies and stockholders go beyond their numbers by creating value through investment banking solutions that include mergers, acquisitions, sales, recapitalizations, management buyouts, and financings.

Founded in 1994, FCA is staffed with experienced investment bankers and financial analysts. In addition, the firm draws on the resources of FORVIS with its network of accountants, auditors, tax professionals, business consultants, and industry-specific consultants.

FCA is a member of the Financial Industry Regulatory Authority and the Securities Investor Protection Corporation.

# **INDUSTRY FOCUS**

Healthcare Services Long-Term Care Specialty Hospitals	Revenue Cycle Management Behavioral Health	Manufacturing & Distribution Metal Fabrication Rubber & Plastics Manufacturing	Industrial Automation Transportation & Logistics				
Construction & Engineer	ing	Consumer Services & Products					
Engineering Companies	Construction Contractors	Food & Beverage	Apparel				
Building Materials		Grocery & Convenience Stores	Enthusiast Products				
Financial Services		Business Services					
Commercial Banks	Mortgage Companies	Professional Services	Tech-Enabled				
Insurance Brokerages	FinTech	Human Resources & Staffing	Services Telecom				

