REGIONAL FINANCIAL SERVICES MERGERS & ACQUISITIONS UPDATE

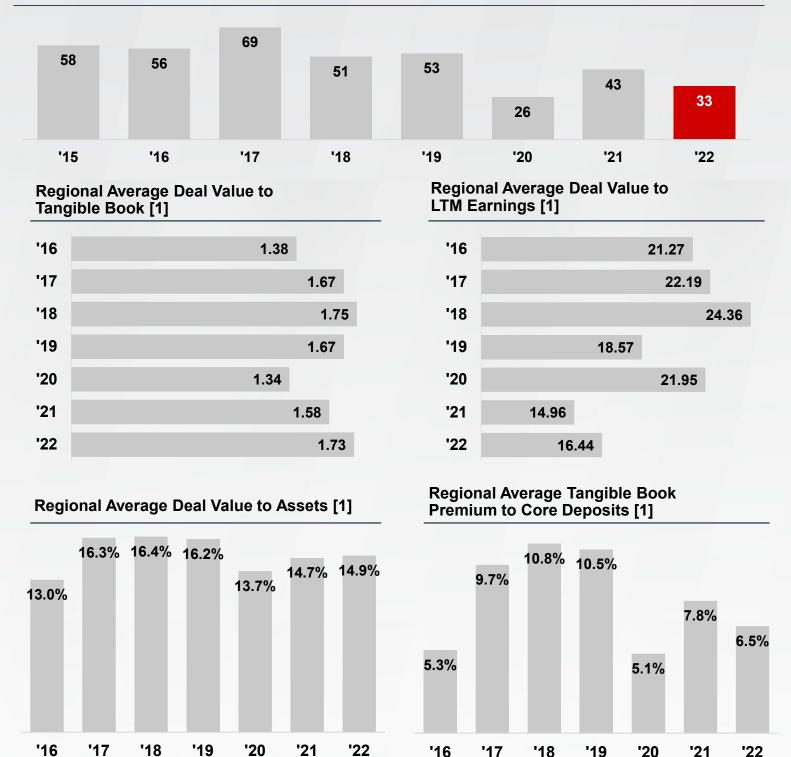
SOUTHEAST REGION Q4 2022



800.644.1704 | FORVIS.com/services/capital-advisors

REGIONAL M&A TRANSACTION STATISTICS

Number of Regional Whole Bank & Thrift Transactions



1. 2022 based on 16 transactions with publicly available pricing data. Note: Includes all whole bank transactions in Alabama, Arkansas, Florida, Georgia, Mississippi, North Carolina, South Carolina, Tennessee, Virgin Islands, Virginia, and West Virginia. Source: S&P Global Market Intelligence

'18

'19

'20

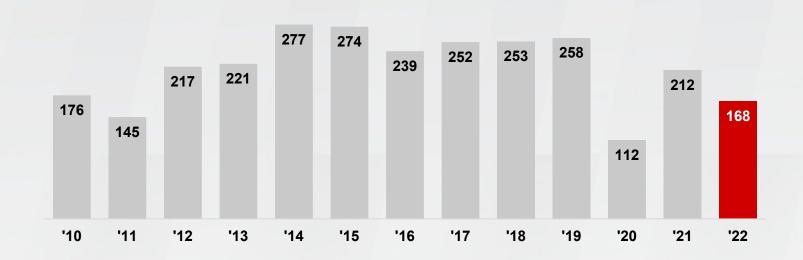
'21



REGIONAL FINANCIAL SERVICES M&A

NATIONAL M&A TRANSACTION STATISTICS

Number of National Whole Bank & Thrift Transactions



National Average Deal Value to

LTM Earnings

National Average Deal Value to Tangible Book

'11 '11 24.27 1.10 '12 '12 1.20 20.36 '13 1.25 '13 21.21 '14 1.42 '14 23.43 '15 1.44 '15 22.20 '16 1.38 '16 21.54 '17 1.66 '17 21.51 '18 1.75 '18 23.87 '19 1.58 '19 17.88 '20 1.35 '20 22.91 '21 1.57 '21 17.58 '22 1.55 '22 15.86

Source: S&P Global Market Intelligence

FORVIS CAPITAL ADVISORS SERVICES	 Company Sales & Divestitures Management Buyouts
	 Debt & Equity Recapitalizations Succession Planning & Strategic Options Analysis
	Mergers & Acquisitions Affiliations

FORV/S

REGIONAL FINANCIAL SERVICES M&A

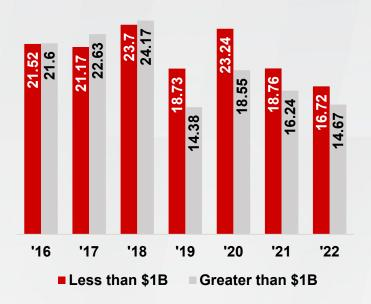
NATIONAL M&A TRANSACTION STATISTICS BY ASSET SIZE

11.0 10.1 10.1 11.1

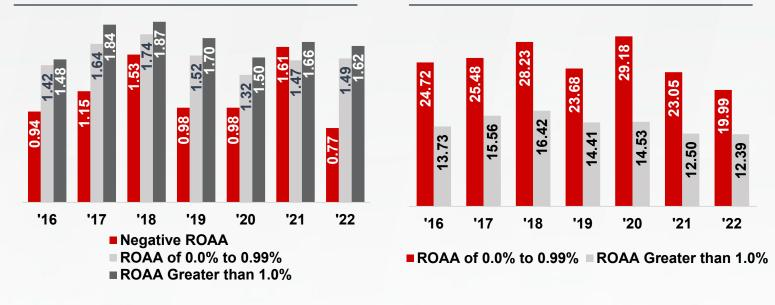
National Average Deal Value to

Tangible Book

National Average Deal Value to LTM Earnings



NATIONAL M&A TRANSACTION STATISTICS BY PERFORMANCE



National Average Deal Value to Tangible Book by Performance

National Average Deal Value to LTM Earnings by Performance*

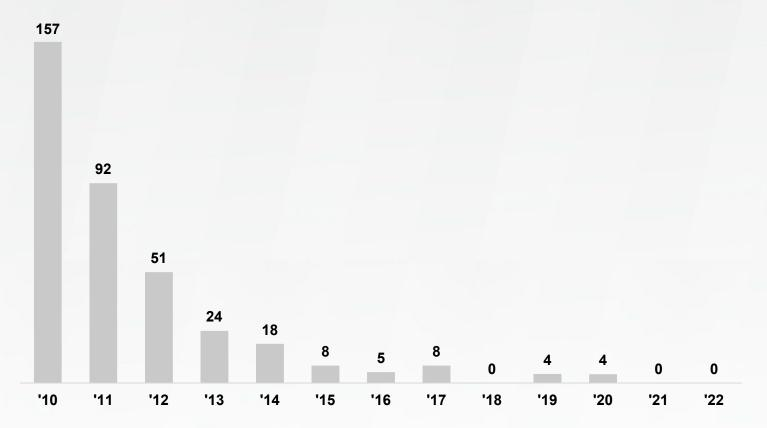
* Deal value to LTM earnings for negative ROAA transactions are not meaningful and therefore are not presented in this chart. Source: S&P Global Market Intelligence

REGIONAL PUBLICLY TRADED BANKING COMPANIES

Name	Ticker	State	Total Assets (\$MM)	Total Equity (\$MM)	Stock Price 12/31/22	Price Change YTD	Price to Tangible Book	Price to LTM Earnings	Dividend Yield	Return on Assets	Return on Equity	Equity/ Assets
Bank of America Corporation	BAC	NC	3,050,706	273,197	\$33.12	-25.6%	157.01	10.48	2.66%	0.88%	10.18%	8.77%
Truist Financial Corporation	TFC	NC	555,255	60,537	\$43.03	-26.5%	242.13	9.87	4.83%	1.15%	9.82%	11.08%
Capital One Financial Corporation	COF	VA	455,249	52,582	\$92.96	-35.9%	114.32	4.60	2.58%	1.67%	13.35%	11.45%
Regions Financial Corporation	RF	AL	155,220	15,951	\$21.56	-1.1%	268.30	10.78	3.71%	1.41%	13.60%	9.61%
First Citizens BancShares, Inc.	FCNC.A	NC	109,298	9,662	\$758.36	-8.6%	134.23	12.06	0.40%	1.01%	10.69%	9.00%
First Horizon Corporation	FHN	TN	78,953	8,547	\$24.50	50.0%	252.06	16.55	2.45%	1.08%	10.63%	9.95%
Synovus Financial Corp.	SNV	GA	59,731	4,476	\$37.55	-21.6%	170.24	7.65	3.62%	1.32%	16.12%	7.21%
Cadence Bank	CADE	MS	47,700	4,167	\$24.66	-17.2%	186.10	14.34	3.57%	0.72%	7.11%	8.74%
SouthState Corporation	SSB	FL	43,919	5,075	\$76.36	-4.7%	201.12	12.26	2.62%	1.11%	9.84%	10.89%
Pinnacle Financial Partners, Inc.	PNFP	TN	41,970	5,519	\$73.40	-23.1%	172.96	10.29	1.20%	1.41%	10.44%	13.03%
BankUnited, Inc.	BKU	FL	37,027	2,436	\$33.97	-19.7%	109.72	8.21	2.94%	0.79%	10.55%	6.78%
Hancock Whitney Corporation	HWC	MS	35,184	3,343	\$48.39	-3.3%	183.02	8.23	2.23%	1.49%	15.39%	9.20%
United Bankshares, Inc.	UBSI	WV	28,260	4,424	\$40.49	11.6%	215.39	15.40	3.56%	1.34%	8.35%	15.85%
Bank OZK	OZK	AR	27,657	4,691	\$40.06	-13.9%	133.43	9.17	3.30%	2.14%	12.09%	17.30%
Simmons First National Corporation	SFNC	AR	27,461	3,269	\$21.58	-27.0%	159.73	11.79	3.52%	0.97%	7.87%	11.66%
Average			298,866	28,894	\$88.16	-9.7%	182.19	11.07	2.92%	1.24%	10.90%	11.02%

Source: S&P Global Market Intelligence

NATIONAL FAILED BANK STATISTICS



NMF refers to nonmeaningful figure Source: Federal Deposit Insurance Corporation

FORVIS SERVICES

Abundant services. Sheer precision.

FORVIS offers a full range of services and industry-focused expertise to provide you with insightful solutions and help you stay a cut above the competition.

FINANCIAL

ASSURANCE & RISK

- Audit, review, & compilations
- Benchmarking
- Internal audit
- Internal control studies
- SEC filings
- SOX 404 compliance

CONSULTING

- Accounting outsourcing
- Budgeting & financial planning
- Cost accounting
- Employee benefit plan & administering
- ESOP feasibility analysis
- Forecasts & projections

FEDERAL & STATE TAX PLANNING & COMPLIANCE

- Corporate tax planning
- Inventory tax planning
- R&D tax credit enhancements
- Real estate cost segregation studies
- Restructuring planning
- State & local tax planning

FORENSICS & VALUATION CONSULTING

- Strategic insolvency & bankruptcy
- Business valuations
- Fraud detection
- Litigation support
- Computer forensics
- Data analytics

INTERNATIONAL TAX STRATEGIES

- DISC
- Expatriate assignment services
- Foreign tax credit planning
- Global structuring support
- Indirect global taxes
- Transfer pricing

INVESTMENT & FINANCIAL PLANNING

- Estate & gift planning
- Family tax planning
- Investment management
- Personal wealth planning
- Retirement planning

TRANSACTION SERVICES

- Financial diligence
- M&A tax structuring
- Federal, state, & local tax diligence
- Technology diligence

GROWTH & ADVISORY

INVESTMENT BANKING

- Mergers & acquisitions
- Company sales & divestitures
- Debt & equity recapitalizations
- Management buyouts
- Affiliations
- Succession planning
- Strategic options analysis

ECONOMIC DEVELOPMENT

- Expansion projects
- Grants & public incentives

INTERNATIONAL MARKET

- Development
- Exporting
- Direct investment
- Licensing
- Acquisitions

FORVIS OPTICS

BUSINESS PERFORMANCE INTELLIGENCE

- Data extraction & analysis
- Business activity analysis
- Cost & profitability reporting
- Business strengths, values, & opportunity planning

TECHNOLOGY

APPLICATIONS SOFTWARE

- Sage
- Sage Intacct
- Microsoft Dynamics CRM
- Microsoft Dynamics F&O
- Microsoft Dynamics GP & Business Central

IT RISK SERVICES

- Virtual CIO
- IT audits & general control testing
- Cyber risk assessment
- Penetration testing
- Incident response
- Regulatory compliance

REGIONAL FINANCIAL SERVICES M&A

Southeast Region

Cavman Island

United Kingdom

CONTACT US



Chris Hargrove Managing Director Louisville, KY 502.552.0603 chris.hargrove@forvis.com



Wyatt Jenkins Director Springfield, MO 417.865.8701 wyatt.jenkins@forvis.com



Susan Rapier Senior Managing Consultant Louisville, KY 502.451.6633 susan.rapier@forvis.com



Blythe Davis Associate Denver, CO 818.634.9651 blythe.berka@forvis.com

FORVIS Office FORVIS/FCA Office

ABOUT US

The professionals of FORVIS Capital Advisors, LLC (FCA) have more than 200 years of combined experience helping company owners plan for and execute their growth and exit strategies. From managing the sale of a company to negotiating the acquisition of a competitor or raising debt and equity capital to improve financial and operational flexibility, FORVIS can help you to develop a specific course of action for achieving your desired results.

FCA, a wholly owned subsidiary of FORVIS, LLP, helps companies and stockholders go beyond their numbers by creating value through investment banking solutions that include mergers, acquisitions, sales, recapitalizations, management buyouts, and financings.

Founded in 1994, FCA is staffed with experienced investment bankers and financial analysts. In addition, the firm draws on the resources of FORVIS with its network of accountants, auditors, tax professionals, business consultants, and industry-specific consultants.

FCA is a member of the Financial Industry Regulatory Authority and the Securities Investor Protection Corporation.

INDUSTRY FOCUS

Healthcare Services Long-Term Care Specialty Hospitals	Revenue Cycle Management Behavioral Health	Manufacturing & Distribution Metal Fabrication Rubber & Plastics Manufacturing	Industrial Automation Transportation & Logistics				
Construction & Engineer	ing	Consumer Services & Products					
Engineering Companies	Construction Contractors	Food & Beverage	Apparel				
Building Materials		Grocery & Convenience Stores	Enthusiast Products				
Financial Services		Business Services					
Commercial Banks	Mortgage Companies	Professional Services	Tech-Enabled				
Insurance Brokerages	FinTech	Human Resources & Staffing	Services Telecom				

