FORV/S

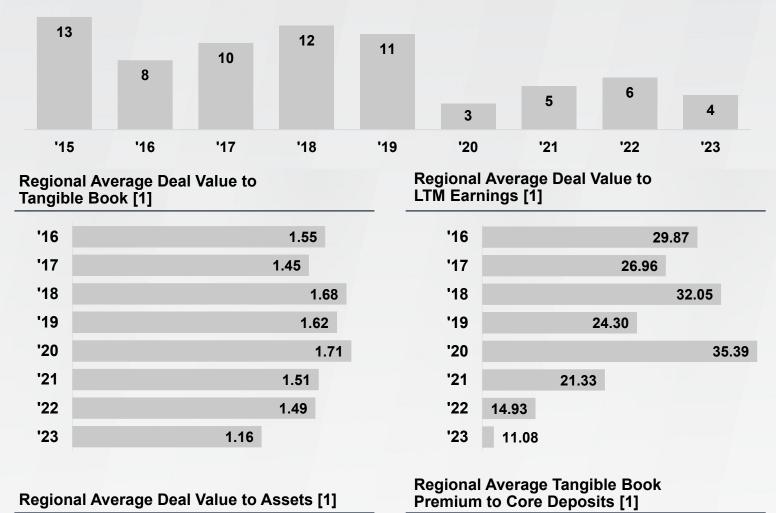
REGIONAL FINANCIAL SERVICES MERGERS & ACQUISITIONS UPDATE

NORTHEAST REGION Q4 2023

800.644.1704 | FORVIS.com/services/capital-advisors

REGIONAL M&A TRANSACTION STATISTICS

Number of Regional Whole Bank & Thrift Transactions





1. 2023 based on one transaction with publicly available pricing data

Note: Includes all whole bank transactions in Connecticut, Maine, Massachusetts, New Hampshire, Rhode Island, and Vermont

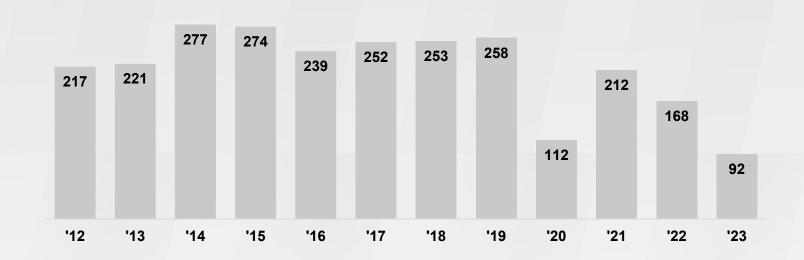
Source: S&P Global Market Intelligence



REGIONAL FINANCIAL SERVICES M&A

NATIONAL M&A TRANSACTION STATISTICS

Number of National Whole Bank & Thrift Transactions



National Average Deal Value to

LTM Earnings

National Average Deal Value to Tangible Book

'12	1.20	'12	20.36
'13	1.25	'13	21.21
'14	1.42	'14	23.43
'15	1.44	'15	22.20
'16	1.38	'16	21.54
'17	1.66	'17	21.51
'18	1.75	'18	23.87
'19	1.58	'19	17.88
'20	1.35	'20	22.91
'21	1.57	'21	17.58
'22	1.55	'22	15.86
'23	1.28	'23	14.86

Source: S&P Global Market Intelligence

FORVIS	 Company Sales & Divestitures Management Buyouts
CAPITAL DVISORS	 Debt & Equity Recapitalizations Succession Planning & Strategic Options Analysis
ERVICES	Mergers & Acquisitions Affiliations

FORV/S

A S

REGIONAL FINANCIAL SERVICES M&A

Northeast Region

NATIONAL M&A TRANSACTION STATISTICS BY ASSET SIZE

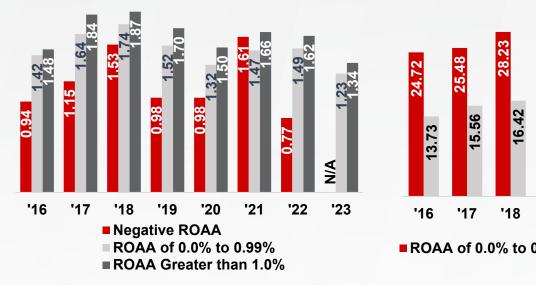
National Average Deal Value to

Tangible Book

National Average Deal Value to LTM Earnings

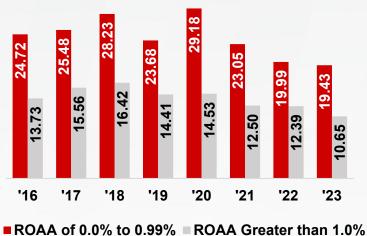


NATIONAL M&A TRANSACTION STATISTICS BY PERFORMANCE



National Average Deal Value to Tangible Book by Performance

National Average Deal Value to LTM Earnings by Performance*



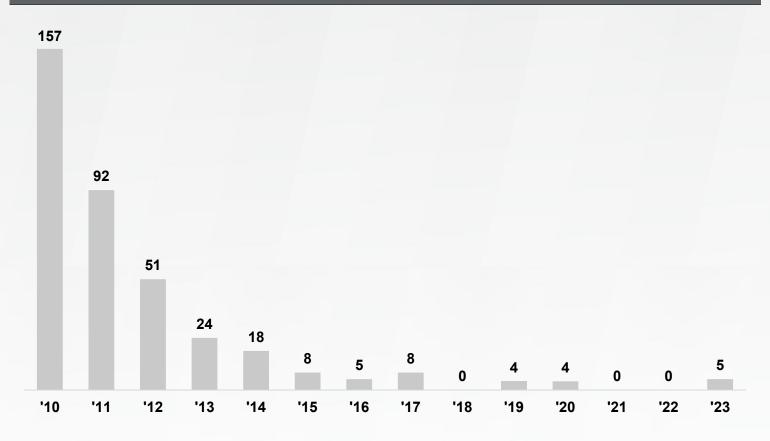
* Deal value to LTM earnings for negative ROAA transactions are not meaningful and therefore are not presented in this chart Source: S&P Global Market Intelligence

REGIONAL PUBLICLY TRADED BANKING COMPANIES

Name	Ticker	State	Total Assets (\$MM)	Total Equity (\$MM)	Stock Price 12/31/23	Price Change YTD	Price to Tangible Book		Dividend Yield	Return on Assets	Return on Equity	Equity/ Assets
State Street Corporation	STT	MA	284,415	23,621	\$77.46	-0.1%	186.81	11.31	3.56%	0.89%	10.03%	
Citizens Financial Group, Inc.	CFG	RI	225,270	22,878	\$33.14	-15.8%	123.52	8.24	5.07%	0.93%	8.77%	10.14%
Webster Financial Corporation	WBS	СТ	53,195	5,736	\$50.76	7.2%	172.19	9.72	3.15%	1.08%	10.15%	10.56%
Eastern Bankshares, Inc.	EBC	MA	21,146	2,447	\$14.20	-17.7%	133.23	NMF	3.10%	-0.20%	-1.76%	11.57%
Independent Bank Corp.	INDB	MA	19,368	2,885	\$65.81	-22.1%	154.48	11.25	3.34%	1.35%	9.12%	14.90%
Berkshire Hills Bancorp, Inc.	BHLB	MA	12,140	951	\$24.83	-17.0%	116.98	10.70	2.90%	0.87%	10.32%	7.83%
Brookline Bancorp, Inc.	BRKL	MA	11,181	1,158	\$10.91	-22.9%	109.83	11.02	4.95%	0.77%	7.30%	10.33%
Washington Trust Bancorp, Inc.	WASH	RI	6,451	483	\$32.38	-31.4%	151.57	10.79	6.92%	1.06%	13.18%	7.68%
Camden National Corporation	CAC	ME	5,780	463	\$37.63	-9.7%	149.07	10.94	4.46%	0.88%	10.96%	8.02%
HarborOne Bancorp, Inc.	HONE	MA	5,664	585	\$11.98	-13.8%	107.20	16.19	2.50%	0.60%	5.39%	10.31%
Cambridge Bancorp	CATC	MA	5,452	526	\$69.40	-16.4%	119.75	14.58	3.86%	0.68%	7.18%	9.65%
Enterprise Bancorp, Inc.	EBTC	MA	4,482	300	\$32.26	-8.6%	134.47	9.30	2.85%	0.95%	14.36%	6.69%
Hingham Institution for Savings	HIFS	MA	4,357	402	\$194.40	-29.6%	104.10	13.34	1.30%	0.77%	8.09%	9.23%
NB Bancorp, Inc.	NBBK	MA	4,232	366	\$13.45	NA	NMF	NMF	0.00%	NA	10.11%	NA
Bar Harbor Bankshares	BHB	ME	3,984	404	\$29.36	-8.4%	159.13	9.38	3.81%	1.21%	11.70%	10.15%
Average			42,751	4,084	\$45.95	-14.4%	140.38	11.15	3.64%	0.87%	9.31%	9.60%

Source: S&P Global Market Intelligence

NATIONAL FAILED BANK STATISTICS



Source: Federal Deposit Insurance Corporation NMF refers to non-meaningful figure

FORVIS SERVICES

Abundant services. Sheer precision.

FORVIS offers a full range of services and industry-focused expertise to provide you with insightful solutions and help you stay a cut above the competition.

FINANCIAL

ASSURANCE & RISK

- Audit, review, & compilations
- Benchmarking
- Internal audit
- Internal control studies
- SEC filings
- SOX 404 compliance

CONSULTING

- Accounting outsourcing
- Budgeting & financial planning
- Cost accounting
- Employee benefit plan & administering
- ESOP feasibility analysis
- Forecasts & projections

FEDERAL & STATE TAX PLANNING & COMPLIANCE

- Corporate tax planning
- Inventory tax planning
- R&D tax credit enhancements
- Real estate cost segregation studies
- Restructuring planning
- State & local tax planning

FORENSICS & VALUATION CONSULTING

- Strategic insolvency & bankruptcy
- Business valuations
- Fraud detection
- Litigation support
- Computer forensics
- Data analytics

INTERNATIONAL TAX STRATEGIES

- DISC
- Expatriate assignment services
- Foreign tax credit planning
- Global structuring support
- Indirect global taxes
- Transfer pricing

INVESTMENT & FINANCIAL PLANNING

- Estate & gift planning
- Family tax planning
- Investment management
- Personal wealth planning
- Retirement planning

TRANSACTION SERVICES

- Financial diligence
- M&A tax structuring
- Federal, state, & local tax diligence
- Technology diligence

GROWTH & ADVISORY

INVESTMENT BANKING

- Mergers & acquisitions
- Company sales & divestitures
- Debt & equity recapitalizations
- Management buyouts
- Affiliations
- Succession planning
- Strategic options analysis

ECONOMIC DEVELOPMENT

- Expansion projects
- Grants & public incentives

INTERNATIONAL MARKET

- Development
- Exporting
- Direct investment
- Licensing
- Acquisitions

FORVIS OPTICS

BUSINESS PERFORMANCE INTELLIGENCE

- Data extraction & analysis
- Business activity analysis
- Cost & profitability reporting
- Business strengths, values, & opportunity planning

TECHNOLOGY

APPLICATIONS SOFTWARE

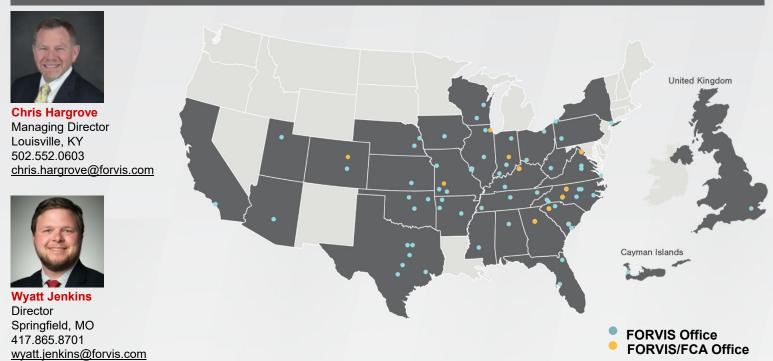
- Sage
- Sage Intacct
- Microsoft Dynamics CRM
- Microsoft Dynamics F&O
- Microsoft Dynamics GP & Business Central

IT RISK SERVICES

- Virtual CIO
- IT audits & general control testing
- Cyber risk assessment
- Penetration testing
- Incident response
- Regulatory compliance

FINANCIAL SERVICES M&A

CONTACT US



ABOUT US

The professionals of FORVIS Capital Advisors, LLC (FCA) have more than 200 years of combined experience helping company owners plan for and execute their growth and exit strategies. From managing the sale of a company to negotiating the acquisition of a competitor or raising debt and equity capital to improve financial and operational flexibility, FORVIS can help you to develop a specific course of action for achieving your desired results.

FCA, a wholly owned subsidiary of FORVIS, LLP, helps companies and stockholders go beyond their numbers by creating value through investment banking solutions that include mergers, acquisitions, sales, recapitalizations, management buyouts, and financings.

Founded in 1994, FCA is staffed with experienced investment bankers and financial analysts. In addition, the firm draws on the resources of FORVIS with its network of accountants, auditors, tax professionals, business consultants, and industry-specific consultants.

FCA is a member of the Financial Industry Regulatory Authority and the Securities Investor Protection Corporation.

INDUSTRY FOCUS

Healthcare Services Long-Term Care Specialty Hospitals	Revenue Cycle Management Behavioral Health	Manufacturing & Distribution Metal Fabrication Rubber & Plastics Manufacturing	Industrial Automation Transportation & Logistics			
Construction & Enginee	ring	Consumer Services & Products				
Engineering Companies	Construction Contractors	Food & Beverage	Apparel			
Building Materials		Grocery & Convenience Stores	Enthusiast Products			
Financial Services		Business Services				
Commercial Banks	Mortgage Companies	Professional Services	Tech-Enabled			
Insurance Brokerages	FinTech	Human Resources & Staffing	Services Telecom			

